

## **Power PCB Relay RT1**

- 1 pole 12A/16A, 1 form C (CO) or 1 form A (NO) contact
- **■** DC or AC coil
- 5kV/10mm coil-contact, reinforced insulation
- Ambient temperature 85°C (DC coil)
- WG version: product in accordance to IEC 60335-1
- Reflow version: for THR (Through-Hole Reflow) soldering process

Typical applications

Boiler control, timers, garage door control, POS automation, interface modules

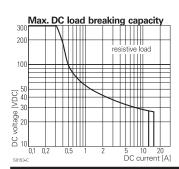


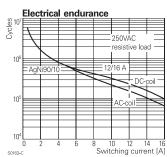
VDE Cert. No. 40007571, cULus E214025, cCSAus 1142018; CQC 18002197247

Technical data of approved types on request

Contact Data	12A	16A		
Contact arrangement	1 form C (CC	) or 1 form A (NO)		
Rated voltage	2	50VAC		
Max. switching voltage	400VAC			
Rated current	12A	16A		
Limiting continuous current	12A	16A, UL: 20A		
Limiting making current				
max. 4s, duty factor 10%	25A	30A		
Breaking capacity max.	3000VA	4000VA		
Contact material	AgNi 90/10, A	gNi 90/10 gold plated		
Frequency of operation, with/without	load			
DC coil	360.	/72000h <sup>-1</sup>		
_ AC coil	360.	/36000h <sup>-1</sup>		
Operate/release time max., DC coil		3/6ms		
Bounce time max., DC coil, form A/fe	orm B	4/6ms		
Electrical endurance	see electrical	endurance graph <sup>1)</sup>		
Contact ratings		_		
Type Contact Load		Cycles		
IEC 61810				
DT044 DO!! A (NO) 40A	0501/40	4 0000 00.403		

LIGOTIONI CITATION		see electrical criadiance graph			
Contact rating	ıs				
Type	Contact	Load	Cycles		
IEC 61810					
RT314 DC-coil	A (NO)	16A, 250VAC, cosφ=1, 85°C	$30x10^{3}$		
RT314 DC-coil	C (CO)	16A, 250VAC, cosφ=1, 85°C	10x10 <sup>3</sup>		
RT314 DC-coil	A (NO)	10A, 400VAC, cosφ=1, 85°C	150x10 <sup>3</sup>		
RT114 DC-coil	A (NO)	12A, 250VAC, cosφ=1, 85°C	$50x10^{3}$		
RT114 AC-coil	A (NO)	12A, 250VAC, cosφ=1, 70°C	100x10 <sup>3</sup>		
UL 508					
RT314	A/B (NO/NC)	20A, 250VAC, general purpose, 85°	C 6x10 <sup>3</sup>		
RT334	A (NO)	16A, 250VAC, gen. purpose, 85°C	$50x10^3$		
RT314	A (NO)	1hp, 240VAC, 40°C	1x10 <sup>3</sup>		
RT314	A (NO)	FLA/LRA, 4.5/13.1A, 480VAC, 70°C	100x10 <sup>3</sup>		
EN60947-4-1					
RT314	A (NO)	250V/2A, AC-3	6.050		







E0144-C









#### EN60947-5-1

EN60730-1			
RT314	A (NO)	250/3A, AC-15	6.050
RT314 DC-coil	A/B (NO/NC)	2A, 24VDC, DC13	6.050

RT314 DC-coil A (NO) 12(2)A, 250VAC, 85°C 100x10<sup>3</sup>

1) For reflow solderable versions: actual contact performance may be influenced by the reflow soldering process.

Contact Data (continued)	
Mechanical endurance	
DC coil	>30x10 <sup>6</sup> operations
AC coil	>10x10 <sup>6</sup> operations
AC coil, reflow version	>5x10 <sup>6</sup> operations

Coil Data	
Coil voltage range, DC coil/ AC coil	5 to 110VDC / 24 to 230VAC
Operative range, IEC 61810	2
Coil insulation system according UL	class F

## Coil versions, DC coil

Coil	Rated	Operate	Release	Coil	Rated coil
code	voltage	voltage	voltage	resistance	power
	VDC	VDC	VDC	$\Omega \pm 10\%^{2)}$	mW
005	5	3.5	0.5	62	403
006	6	4.2	0.6	90	400
009	9	6.3	0.9	200	400
012	12	8.4	1.2	360	400
018	18	12.6	1.8	770	420
020	20	14.0	2.0	952	420
024	24	16.8	2.4	1440	400
048	48	33.6	4.8	5520	417
060	60	42.0	6.0	8570 <sup>2)</sup>	420
110	110	77.0	11.0	288002)	420

2) Coil resistance ±12%.

All figures are given for coil without pre-energization, at ambient temperature +23°C. Other coil voltages on request.

## Coil versions, AC coil 50/60 Hz

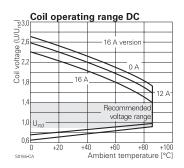
Coil	Rated	Operate	Release	Coil	Rated coil
code	voltage	voltage	voltage	resistance	power
	VAC	VAC	VAC	$\Omega \pm 15\%^{(3)}$	VA
524	24	18.0	3.6	350 <sup>3)</sup>	0.76
548	48	36.0	7.2	1420	0.74
615	115	86.3	17.3	8100	0.76
620	120	90.0	18.0	8800	0.75
700	200	150.0	30.0	24350	0.76
730	230	172.5	34.5	32500	0.74
0\0 '1 '	-1 : 100/				

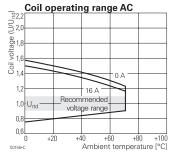
3) Coil resistance ±10%.

All figures are given for coil without pre-energization, at ambient temperature +23°C, 50 Hz.



## Power PCB Relay RT1 (Continued)





Other coil voltages on request.

Insulation Data		
Initial dielectric strength		
between open contacts	$1000V_{rms}$	
between contact and coil	5000V <sub>rms</sub>	
Clearance/creepage		
between contact and coil	≥10/10mm	
Material group of insulation parts	Illa	
Tracking index of relay base	PTI 250V	
reflow version	PTI 175V	

#### **Other Data**

Material compliance: EU RoHS/ELV. China RoHS. REACH. Halogen content refer to the Product Compliance Support Center at www.te.com/customersupport/rohssupportcenter

Resistance to heat and fire

according EN60335, par30 WG version or Reflow version

Ambient temperature

DC coil -40 to 85°C AC coil -40 to 70°C

Category of environmental protection, IEC 61810

standard version RTII - flux proof, RTIII - wash tight reflow version RTII - flux proof

Vibration resistance (functional)

form A/form B contact, 30 to 500Hz 20g/5g Shock resistance (destructive) 100g

## Other Data (continued)

Terminal type

standard version PCB-THT, plug-in PCB-THR reflow version Mounting distance AC coil: ≥2.5mm Weight

Resistance to soldering heat THT, IEC 60068-2-20

270°C/10s RTIII 260°C/5s

Resistance to soldering heat THR

reflow soldering (for reflow version) forced gas convection 4) or vapour phase 5)

according EN61730 temperature profile Packaging/unit tube/20 pcs., box/500 pcs.

4) infrared heating not allowed 5) recommended fluid LS/230

deratings may apply.

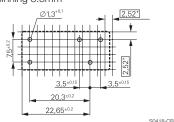
#### **Accessories**

For details see datasheet Accessories Industrial Power Relay RT NOTE: indicated contact ratings and electrical endurance data for direct wiring of relays (according IEC 61810-1); for relays mounted on sockets

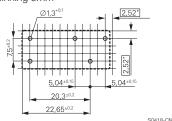
## PCB layout / terminal assignment

Bottom view on solder pins

12A, pinning 3.5mm

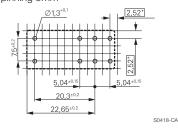


12A, pinning 5mm

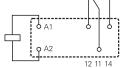


\*) With the recommended PCB hole sizes a grid pattern from 2.5mm to 2.54mm can be used.

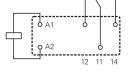
16A, pinning 5mm



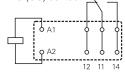
1 form C (CO) contact



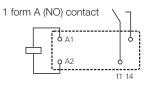
1 form C (CO) contact



1 form C (CO) contact

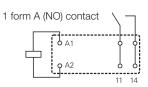


S0163-BE





14



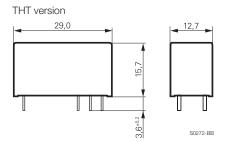
S0163-BG

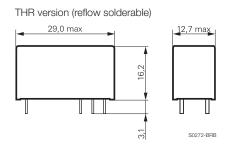
S0163-BC



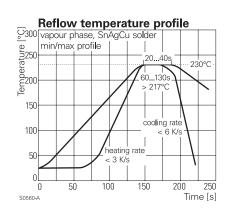
## Power PCB Relay RT1 (Continued)

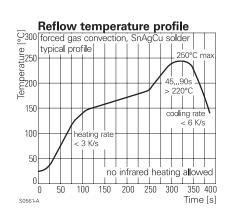
#### **Dimensions**





**Process conditions for Reflow soldering** according to EN61760-1





Product code structure Typical product code RT 3 4 024 Type RT Power PCB Relay RT1 Version 12A, pinning 3.5mm, flux proof 12A, pinning 5mm, flux proof 2 16A, pinning 5mm, flux proof 12A, pinning 3.5mm, wash tight 12A, pinning 5mm, wash tight 16A, pinning 5mm, wash tight D **Contact arrangement** 1 1 form C (CO) contact 3 1 form A (NO) contact **Contact material** 4 AgNi 90/10 AgNi 90/10 gold plated (for type RT31.) Coil Coil code: please refer to coil versions table Version **Blank** Standard version Product in accordance with IEC 60335-1 (domestic appliances) WG

R

Reflow solderable



## Power PCB Relay RT1 (Continued)

Product code	Version	Contacts	Contact material	Coil	Version	Part number
RT114009	12A,	1 form C (CO)	AgNi 90/10	9VDC	Standard	1393239-9
RT114012	pinning 3.5mm,	1 form C (CO)		12VDC		1419108-1
RT114012WG	flux proof	1 form C (CO)		12VDC	IEC60335-1 compliant	7-1415538-6
RT114024		1 form C (CO)		24VDC	Standard	1-1393239-3
RT114024WG		1 form C (CO)		24VDC	IEC60335-1 compliant	1415539-4
RT114730		1 form C (CO)		230VAC	Standard	1-1393239-9
RT115024		1 form C (CO)	AgNi 90/10 gold pl.	24VDC		2-1393239-1
RT134012		1 form A (NO)	AaNi 90/10	12VDC		2-1393239-6
RT134024		1 form A (NO)		24VDC		3-1393239-0
RT214012	12A.	1 form C (CO)		12VDC		5-1393239-4
RT214024	pinning 5mm,	1 form C (CO)		24VDC		5-1393239-5
RT214524	flux proof	1 form C (CO)		24VAC		5-1393239-9
RT214730	nax proor	1 form C (CO)	1	230VAC		1419108-6
RT314005	16A.	1 form C (CO)		5VDC		9-1393239-1
RT314006	pinning 5mm,	1 form C (CO)		6VDC		9-1393239-3
RT314009	flux proof	1 form C (CO)		9VDC		9-1393239-4
RT314012	liux proof	1 form C (CO)		12VDC		9-1393239-5
RT314012R		1 form C (CO)		12VDC	Reflow solderable	4-1415543-6
RT314012WG		1 form C (CO)	-	12VDC	IEC60335-1 compliant	8-1415535-6
RT314018		1 form C (CO)		18VDC	Standard	9-1393239-7
RT314018		1 form C (CO)	1	24VDC	Stariuaru	9-1393239-8
RT314024		1 form C (CO)	-	24VDC 24VDC	IEC60335-1 compliant	1415538-7
RT314024VVG		1 form C (CO)	1	48VDC	Standard	1393240-1
RT314060		1 form C (CO)		60VDC	Staridard	1-1649328-7
RT314110		1 form C (CO)	1	110VDC		1393240-3
RT314524		1 form C (CO)		24VAC		1393240-4
RT314548		1 form C (CO)	1	48VAC		1393240-5
RT314615		1 form C (CO)		115VAC		1393240-6
RT314730		1 form C (CO)	1	230VAC		1393240-7
RT314730WG		1 form C (CO)		230VAC	IEC60335-1 compliant	4-1415538-0
RT315024		1 form C (CO)	AgNi 90/10 gold pl.	24VDC	Standard	1-1393240-4
RT334009WG		1 form A (NO)	AgNi 90/10 gold pl.	9VDC	IEC60335-1 compliant	3-1415538-1
RT334012		1 form A (NO)	Agini 90/10	12VDC	Standard	4-1393240-5
RT334012WG		1 form A (NO)		12VDC	IEC60335-1 compliant	1-1415527-1
RT3340124VG		1 form A (NO)	1	24VDC	Standard	4-1393240-8
RT334048		1 form A (NO)		48VDC	Stariuaru	5-1393240-0
RTB14005	12A.	1 form C (CO)		5VDC	-	1-1393238-2
RTB14005	pinning 3.5mm,	1 form C (CO)		12VDC	-	1-1393238-2
		1 form C (CO)		24VDC	-	
RTB14024	wash tight				-	1-1393238-9
RTB14524		1 form C (CO)		24VAC	-	2-1393238-4
RTB34012	100 5	1 form A (NO)	_	12VDC	_	3-1393238-0
RTC14024	12A, 5mm, wash tight	1 form C (CO)		24VDC	-	5-1393238-0
RTD14005	16A,	1 form C (CO)	_	5VDC		5-1393238-9
RTD14012	pinning 5mm,	1 form C (CO)		12VDC		6-1393238-2
RTD14024	wash tight	1 form C (CO)		24VDC		6-1393238-8
RTD14048		1 form C (CO)		48VDC		6-1393238-9

This list represents the most common types and does not show all variants covered by this datasheet. Other types on request

# **Mouser Electronics**

**Authorized Distributor** 

Click to View Pricing, Inventory, Delivery & Lifecycle Information:

TE Connectivity: