ALUMINUM ELECTROLYTIC CAPACITORS






High Voltage, Miniature-sized



- High ripple current.
- Load life of 2000 hours at 105°C.
- Suited for ballast applications.
- Compliant to the RoHS directive (2011/65/EU).





Specifications

Item	Performance Characteristics								
Category Temperature Range	-25 to +105°C								
Rated Voltage Range	400 to 450V								
Rated Capacitance Range	27 to 220µF								
Capacitance Tolerance	±20% at 120Hz, 20°C								
Leakage Current	After 1 minute's application of rated voltage at 20°C, leakage current is not more than 0.04CV+100 (µA).								
	Measurement frequency : 120Hz at 20°C								
Tangent of loss angle (tan δ)	Rated voltage (V)	400	420	45	0				
	tan δ (MAX.)	0.15	0.20	0.2	0				
	Measurement frequency : 120Hz								
Stability at Low Temperature	Rated voltage (V)		400	420	450]			
	Impedance ratio ZT / Z20 (MAX.) Z-25°C / Z+2	0°C 8	8	8				
	The specifications listed at right shall be met when the								
	capacitors are restore			Capacitan	ce change	Within ±20% of the initial capacitance value			
Endurance				tan δ		200% or less than the initial specified value			
	ripple current is applied for 2000 hours at 105°C, the peak voltage shall not exceed the rated voltage.					current	Less than or equal to the initial specified value		
Shelf Life	After storing the capacitors under no load at 105°C for 1000 hours and then performing voltage treatment based on JIS C 5101-4 clause 4.1 at 20°C, they shall meet the specified values for the endurance characteristics listed above.								
Marking	Printed with white color letter on dark brown sleeve.								

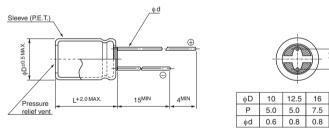
(mm

18

7.5

0.8

Radial Lead Type



• Please refer to page 20 about the end seal configuration.

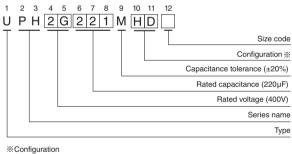
Dimensions

V		400		420		450	
Cap Code		2G		W6		2W	
27	270					10×31.5	300
33	330	10×31.5	330	10×31.5	320		
47	470					12.5×31.5	430
56	560	12.5×31.5	470	12.5×31.5	460	12.5×35.5	490
68	680	12.5×33.5	540			12.5×40	560
82	820	12.5×40	620			16×31.5	640
100	101	16×31.5	710	16×31.5	690	16×35.5	730
120	121	16×35.5	800	16×35.5	780	16×40	820
120	121	10, 30.5	800	▲18×31.5	800	▲18×31.5	800
150	151	16×40	920	18×35.5	920	18×40	970
		▲18×31.5	890				
180	181	18×40	1060	18×40	1040	18×46	1090
220	221	18×46	1200			Case size $\phi D imes L (mm)$	Rated ripple

Rated ripple current (mArms) at 105°C 120Hz

▲: In this case, 6 will be put at 12th digit of type numbering system.

Type numbering system (Example : 400V 220µF)



*Conliguration						
φD	Pb-free leadwire Pb-free PET sleev					
10	PD					
12.5 to 18	HD					

• Frequency coefficient of rated ripple current

Frequency	60Hz	120Hz	500Hz	1kHz	10kHz or more
Coefficient	0.80	1.00	1.25	1.40	1.50

Please refer to page 20, 21, 22 about the formed or taped product spec. Please refer to page 4 for the minimum order quantity.

