

P600A - P600M

6.0A SILICON RECTIFIER

Features

- Diffused Junction
- Low Forward Voltage Drop
- High Current Capability
- High Reliability
- High Surge Current Capability

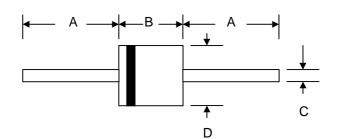
Mechanical Data

Case: Molded Plastic

 Terminals: Plated Leads Solderable per MIL-STD-202, Method 208

Polarity: Cathode Band
Weight: 2.1 grams (approx.)
Mounting Position: Any
Marking: Type Number

Epoxy: UL 94V-O rate flame retardant



P-600					
Dim	Min	Max			
Α	25.4	_			
В	8.60	9.10			
C	1.20	1.30			
D	8.60	9.10			
All Dimensions in mm					

Maximum Ratings and Electrical Characteristics @T_A=25°C unless otherwise specified

Single Phase, half wave, 60Hz, resistive or inductive load. For capacitive load, derate current by 20%.

Characteristic	Symbol	P600A	P600B	P600D	P600G	P600J	P600K	P600M	Unit
Peak Repetitive Reverse Voltage Working Peak Reverse Voltage DC Blocking Voltage	Vrrm Vrwm Vr	50	100	200	400	600	800	1000	V
RMS Reverse Voltage	VR(RMS)	35	70	140	280	420	560	700	V
Average Rectified Output Current (Note 1) @T _A = 60°C	lo	6.0				Α			
Non-Repetitive Peak Forward Surge Current 8.3ms Single half sine-wave superimposed on rated load (JEDEC Method)	İFSM	400				Α			
Forward Voltage @I _F = 6.0A	VFM	1.0					V		
	lкм	5.0 1.0			μA mA				
Typical Junction Capacitance (Note 2)	Cj	150			pF				
Typical Thermal Resistance Junction to Ambient (Note 1)	$R_{ heta}$ JA	20			K/W				
Operating Temperature Range	Tj	-50 to +150			°C				
Storage Temperature Range	Тѕтс	-50 to +150			°C				

*Glass passivated forms are available upon request

Note: 1. Leads maintained at ambient temperature at a distance of 9.5mm from the case

2. Measured at 1.0 MHz and applied reverse voltage of 4.0V D.C.

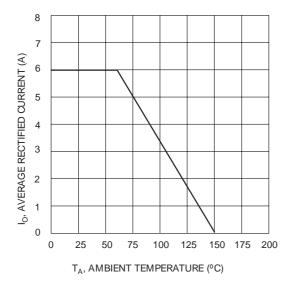


Fig. 1 Forward Current Derating Curve

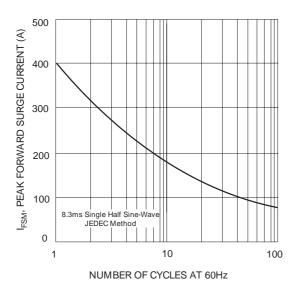


Fig. 3 Maximum Non-Repetitive Peak Forward Surge Current

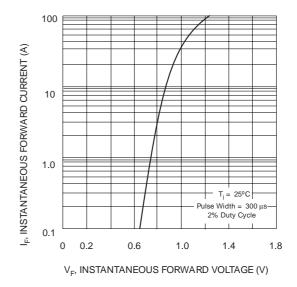


Fig. 2, Typical Forward Characteristics

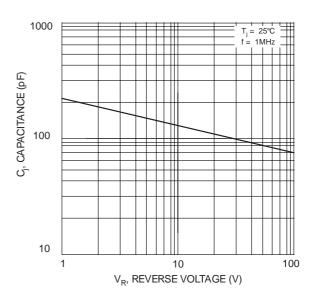


Fig. 4 Typical Junction Capacitance

ORDERING INFORMATION

Product No.◆	Package Type	Shipping Quantity			
P600A-T3	P-600	800/Tape & Reel			
P600A	P-600	250 Units/Box			
P600B-T3	P-600	800/Tape & Reel			
P600B	P-600	250 Units/Box			
P600D-T3	P-600	800/Tape & Reel			
P600D	P-600	250 Units/Box			
P600G-T3	P-600	800/Tape & Reel			
P600G	P-600	250 Units/Box			
P600J-T3	P-600	800/Tape & Reel			
P600J	P-600	250 Units/Box			
P600K-T3	P-600	800/Tape & Reel			
P600K	P-600	250 Units/Box			
P600M-T3	P-600	800/Tape & Reel			
P600M	P-600	250 Units/Box			

Won-Top Electronics Co., Ltd (WTE) has checked all information carefully and believes it to be correct and accurate. However, WTE cannot assume any responsibility for inaccuracies. Furthermore, this information does not give the purchaser of semiconductor devices any license under patent rights to manufacturer. WTE reserves the right to change any or all information herein without further notice.

WARNING: DO NOT USE IN LIFE SUPPORT EQUIPMENT. WTE power semiconductor products are not authorized for use as critical components in life support devices or systems without the express written approval.

Won-Top Electronics Co., Ltd.
No. 44 Yu Kang North 3rd Road, Chine Chen Dist., Kaohsiung, Taiwan

Phone: 886-7-822-5408 or 886-7-822-5410

Fax: 886-7-822-5417 Email: sales@wontop.com Internet: http://www.wontop.com



Products listed in **bold** are WTE **Preferred** devices.

T3 suffix refers to a 13" reel.

Shipping quantity given is for minimum packing quantity only. For minimum order quantity, please consult the Sales Department.

This datasheet has been download from:

www.datasheetcatalog.com

Datasheets for electronics components.